Probabilistic Inference with Generating Functions for Poisson Latent Variable Models

Kevin Winner¹ and Daniel Sheldon^{1,2} {kwinner, sheldon}@cs.umass.edu

¹ College of Information and Computer Sciences, University of Massachusetts Amherst
² Department of Computer Science, Mount Holyoke College

Abstract

Graphical models with latent count variables arise in a number of fields. Standard exact inference techniques such as variable elimination and belief propagation do not apply to these models because the latent variables have countably infinite support. As a result, approximations such as truncation or MCMC are employed. We present the first *exact* inference algorithms for a class of models with latent count variables by developing a novel representation of countably infinite factors as probability generating functions, and then performing variable elimination with generating functions. Our approach is exact, runs in pseudo-polynomial time, and is much faster than existing approximate techniques. It leads to better parameter estimates for problems in population ecology by avoiding error introduced by approximate likelihood computations.

1 Introduction

A key reason for the success of graphical models is the existence of fast algorithms that exploit the graph structure to perform inference, such as Pearl's belief propagation [19] and related propagation algorithms [13, 16, 23] (which we refer to collectively as "message passing" algorithms), and variable elimination [27]. For models with a simple enough graph structure, these algorithms can compute marginal probabilities exponentially faster than direct summation.

However, these fast exact inference methods apply only to a relatively small class of models—those for which the basic operations of marginalization, conditioning, and multiplication of constituent factors can be done efficiently. In most cases, this means that the user is limited to models where the variables are either discrete (and finite) or Gaussian, or they must resort to some approximate form of inference. Why are Gaussian and discrete models tractable while others are not? The key issue is one of *representation*. If we start with factors that are all discrete or all Gaussian, then: (1) factors can be represented exactly and compactly, (2) conditioning, marginalization, and multiplication can be done efficiently in the compact representation, and (3) each operation produces new factors of the same type, so they can also be represented exactly and compactly.

Many models fail the restriction of being discrete or Gaussian even though they are qualitatively "easy". The goal of this paper is to expand the class of models amenable to fast exact inference by developing and exploiting a novel representation for factors with properties similar to the three above. In particular, we investigate models with *latent count variables*, and we develop techniques to represent and manipulate factors using *probability generating functions*.

Figure 1 provides a simple example to illustrate the main ideas. It shows a model that is commonly used to interpret field surveys in ecology, where it is known as an *N-mixture* model [22]. The latent variable $n \sim \operatorname{Poisson}(\lambda)$ represents the unknown number of individual animals at a given site. Repeated surveys are conducted at the site during which the observer detects each individual with

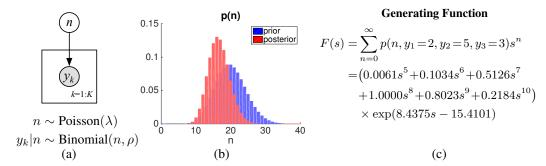


Figure 1: The N-mixture model [22] is a simple model with a Poisson latent variable for which no exact inference algorithm is known: (a) the model, (b) the prior and posterior for $\lambda=20$, $\rho=0.25, y_1=2, y_2=5, y_3=3$, (c) a closed form representation of the generating function of the unnormalized posterior, which is a compact and exact description of the posterior.

probability ρ , so each observation y_k is Binomial (n, ρ) . From these observations (usually across many sites with shared λ), the scientist wishes to infer n and fit λ and ρ .

This model is very simple: all variables are marginally Poisson, and the unnormalized posterior has a simple form (e.g., see Figure 1b). However, until recently, there was no known algorithm to exactly compute the likelihood $p(y_{1:K})$. The naive way is to sum the unnormalized posterior $p(n, y_1, \ldots, y_K)$ over all possible values of n. However, n has a countably infinite support, so this is not possible. In practice, users of this and related models truncate the infinite sum at a finite value [22]. A recent paper developed an exact algorithm for the N-mixture model, but one with running time that is exponential in K [8]. For a much broader class of models with **Poisson latent variables** [5, 7, 11, 15, 28], there are no known exact inference algorithms. Current methods either truncate the support [5, 7, 11], which is slow (e.g., see [4]) and interacts poorly with parameter estimation [6, 8], or use MCMC [15, 28], which is slow and for which convergence is hard to assess. The key difficulty with these models is that we lack finite and computationally tractable representations of factors over variables with a countably infinite support, such as the posterior distribution in the N-mixture model, or intermediate factors in exact inference algorithms.

The main contribution of this paper is to develop *compact* and *exact* representations of countably infinite factors using probability generating functions (PGFs) and to show how to perform variable elimination in the domain of generating functions. We provide the first exact pseudo-polynomial time inference algorithms (i.e., polynomial in the magnitude of the observed variables) for a class of Poisson latent variable models, including the N-mixture model and a more general class of Poisson HMMs. For example, the generating function of the unnormalized N-mixture posterior is shown in Figure 1c, from which we can *efficiently* recover the likelihood $p(y_1 = 2, y_2 = 5, y_3 = 3) = F(1) = 0.0025$. For Poisson HMMs, we first develop a PGF-based forward algorithm to compute the likelihood, which enables efficient parameter estimatation. We then develop a "tail elimination" approach to compute posterior marginals. Experiments show that our exact algorithms are much faster than existing approximate approaches, and lead to better parameter estimation.

Related work. Several previous works have used factor transformations for inference. Bickson and Guestrin [2] show how to perform inference in the space of characteristic functions (see also [17]) for a certain class of factor graphs. Xue et al. [26] perform variable elimination in discrete models using Walsh-Hadamard transforms. Jha et al. [14] use generating functions (over finite domains) to compute the partition function of Markov logic networks. McKenzie [18] describes the use of PGFs in discrete time series models, which are related to our models except they are fully observed, and thus require no inference.

2 The Poisson Hidden Markov Model

Although our PGF-based approaches will apply more broadly, the primary focus of our work is a Poisson hidden Markov model (HMM) that captures a number of models from different disciplines. To describe the model, we first introduce notation for an operation called *binomial thinning* [24].

Write $z = \rho \circ n$ to mean that $z | n \sim \text{Binomial}(n, \rho)$, i.e., z is the result of "thinning" the n individuals so that each remains with probability ρ . The Poisson HMM model is given by:

$$n_k = \text{Poisson}(\lambda_k) + \delta_{k-1} \circ n_{k-1}, \quad y_k = \rho_k \circ n_k.$$

for $k \ge 1$, with the initialization condition $n_0 = 0$. The variables n_1, \ldots, n_K describe the size of a population at sampling times $t_1 < \infty$

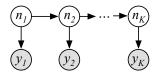


Figure 2: Poisson HMM

 $t_2 < \ldots < t_K$. At time t_k , the population consists of a $\operatorname{Poisson}(\lambda_k)$ number of new arrivals, plus $\delta_{k-1} \circ n_{k-1}$ survivors from the previous time step (each individual survives with probability δ_k). A noisy count $y_k = \rho_k \circ n_k$ is made of the population at time t_k , where ρ_k is the detection probability of each individual. This model is broadly applicable. It models situations where individuals arrive in an iid fashion, and the time they remain is "memoryless". Versions of this model are used in ecology to model surveys of "open populations" (individuals arrive and depart over time) [7] and the timing and abundance of insect populations [12, 25, 29], and it also capture models from queueing theory [9] and generic time series models for count data [1, 18].

Existing approaches. Two classes of methods have been applied for inference in Poisson HMMs and related models. The first is to truncate the support of the Poisson variables at a large but finite value $N_{\rm max}$ [5, 7, 11, 22]. Then, for example, the Poisson HMM reduces to a standard discrete HMM. This is unsatisfactory because it is slow (a smart implementation that uses the fast Fourier transform takes time $O(KN_{\rm max}^2\log N_{\rm max})$), and the choice of $N_{\rm max}$ is intertwined with the unknown Poisson parameters λ_k , so the approximation interacts poorly with parameter estimation [6, 8]. The second class of approximate methods that has been applied to these problems is MCMC [28]. This is undesirable because it is also slow, and because the problem has a simple structure that should admit fast algorithms.

3 Variable Elimination with Generating Functions

Our approach to inference in Poisson HMMs will be to implement the same abstract set of operations as variable elimination, but using a representation based on probability generating functions. Because variable elimination will produce intermediate factors on larger sets of variables, and to highlight the ability of our methods to generalize to a larger class of models, we first abstract from the Poisson HMM to introduce notation general for graphical models with multivariate factors, and their corresponding multivariate generating functions.

Factors. Let $x=(x_1,\ldots,x_d)$ be a vector of nonnegative integer-valued random variables where $x_i\in\mathcal{X}_i\subseteq\mathbb{Z}_{\geq 0}$. The set \mathcal{X}_i may be finite (e.g., to model binary or finite discrete variables), but we assume without loss of generality that $\mathcal{X}_i=\mathbb{Z}_{\geq 0}$ for all i by defining factors to take value zero for integers outside of \mathcal{X}_i . For any set $\alpha\subseteq\{1,\ldots,d\}$, define the subvector $x_\alpha:=(x_i,i\in\alpha)$. We consider probability models of the form $p(x)=\frac{1}{Z}\prod_{\alpha\in\mathcal{A}}\psi_\alpha(x_\alpha)$, where Z is a normalization constant and $\{\psi_\alpha\}$ is a set of factors $\psi_\alpha:\mathbb{Z}_{\geq 0}\to\mathbb{R}^+$ indexed by subsets $\alpha\subseteq\{1,\ldots,d\}$ in a collection \mathcal{A} .

Generating Functions. A general factor ψ_{α} on integer-valued variables cannot be finitely represented. We instead use the formalization of probability generating functions (PGFs). Let $s=(s_1,\ldots,s_d)$ be a vector of indeterminates corresponding to the random variables x. The joint PGF of a factor ψ_{α} is

$$F_{\alpha}(s_{\alpha}) = \sum_{x_{\alpha}} \psi_{\alpha}(x_{\alpha}) \cdot \prod_{i \in \alpha} s_{i}^{x_{i}} = \sum_{x_{\alpha}} \psi_{\alpha}(x_{\alpha}) \cdot s_{\alpha}^{x_{\alpha}}.$$

Here, for two vectors a and b with the same index set \mathcal{I} , we have defined $a^b = \prod_{i \in \mathcal{I}} a_i^{b_i}$. The sum is over all vectors x_α of non-negative integers.

Univariate PGFs of the form $F(s) = \sum_{x=0}^{\infty} \Pr(X=x) s^x = \mathbb{E}[s^X]$, where X is a nonnegative integer-valued random variable, are widely used in probability and statistics [3, 21], and have a number of nice properties. A PGF uniquely encodes the distribution of X, and there are formulas to recover moments and entries of the the probability mass function from the PGF. Most common distributions have closed-form PGFs, e.g., $F(s) = \exp\{\lambda(s-1)\}$ when $X \sim \operatorname{Poisson}(\lambda)$. Similarly, the joint PGF F_{α} uniquely encodes the factor ψ_{α} , and we will develop a set of useful operations on joint PGFs. Note that we abuse terminology slightly by referring to the generating function of the

factor ψ_{α} as a *probability* generating function; however, it is consistent with the view of ψ_{α} as an unnormalized probability distribution.

3.1 Operations on Generating Functions

Our goal is to perform variable elimination using factors represented as PGFs. To do this, the basic operations we need to support are are multiplication, marginalization, and "entering evidence" into factors (reducing the factor by fixing the value of one variable). In this section we state a number of results about PGFs that show how to perform such operations. For the most part, these are either well known or variations on well known facts about PGFs (e.g., see [10], Chapters 11, 12). All proofs can be found in the supplementary material.

First, we see that marginalization of factors is very easy in the PGF domain:

Proposition 1 (Marginalization). Let $\psi_{\alpha\setminus i}(x_{\alpha\setminus i}) := \sum_{x_i\in\mathcal{X}_i} \psi_{\alpha}(x_{\alpha\setminus i},x_i)$ be the factor obtained from marginalizing i out of ψ_{α} . The joint PGF of $\psi_{\alpha\setminus i}$ is $F_{\alpha\setminus i}(s_{\alpha\setminus i}) = F_{\alpha}(s_{\alpha\setminus i},1)$. The normalization constant $\sum_{x_{\alpha}} \psi_{\alpha}(x_{\alpha})$ is equal to $F_{\alpha}(1,\ldots,1)$.

Entering evidence is also straightforward:

Proposition 2 (Evidence). Let $\psi_{\alpha \setminus i}(x_{\alpha \setminus i}) := \psi_{\alpha}(x_{\alpha \setminus i}, a)$ be the factor resulting from observing the value $x_i = a$ in ψ_{α} . The joint PGF of $\psi_{\alpha \setminus i}$ is $F_{\alpha \setminus i}(s_{\alpha \setminus i}) = \frac{1}{a!} \frac{\partial^a}{\partial s_i^a} F_{\alpha}(s_{\alpha})\big|_{s_i=0}$.

Multiplication in the PGF domain—i.e., computing the PGF of the product $\psi_{\alpha}(x_{\alpha})\psi_{\beta}(x_{\beta})$ of two factors ψ_{α} and ψ_{β} —is not straightforward in general. However, for certain types of factors, multiplication is possible. We give two cases.

Proposition 3 (Multiplication: Binomial thinning). Let $\psi_{\alpha \cup j}(x_{\alpha}, x_{j}) = \psi_{\alpha}(x_{\alpha})$. Binomial $(x_{j}|x_{i}, \rho)$ be the factor resulting from expanding ψ_{α} to introduce a thinned variable $x_{j} := \rho \circ x_{i}$, where $i \in \alpha$ and $j \notin \alpha$. The joint PGF of $\psi_{\alpha \cup j}$ is $F_{\alpha \cup j}(s_{\alpha}, s_{j}) = F_{\alpha}(s_{\alpha \setminus i}, s_{i}(\rho s_{j} + 1 - \rho))$.

Proposition 4 (Multiplication: Addition of two variables). Let $\psi_{\gamma}(x_{\alpha}, x_{\beta}, x_{k}) := \psi_{\alpha}(x_{\alpha})\psi_{\beta}(x_{\beta})\mathbb{I}\{x_{k} = x_{i} + x_{j}\}$ be the joint factor resulting from the introduction of a new variable $x_{k} = x_{i} + x_{j}$, where $i \in \alpha$, $j \in \beta$, $k \notin \alpha \cup \beta$, $\gamma := \alpha \cup \beta \cup \{k\}$. The joint PGF of ψ_{γ} is $F_{\gamma}(s_{\alpha}, s_{\beta}, s_{k}) = F_{\alpha}(s_{\alpha \setminus i}, s_{k}s_{i})F_{\beta}(s_{\beta \setminus j}, s_{k}s_{j})$.

The four basic operations above are enough to perform variable elimination on a large set of models. In practice, it is useful to introduce additional operations that combine two of the above operations.

Proposition 5 (Thin then observe). Let $\psi_{\alpha}'(x_{\alpha}) := \psi_{\alpha}(x_{\alpha}) \cdot Binomial(a|x_i, \rho)$ be the factor resulting from observing the thinned variable $\rho \circ x_i = a$ for $i \in \alpha$. The joint PGF of ψ_{α}' is $F_{\alpha}'(s_{\alpha}) = \frac{1}{a!}(s_i\rho)^a \frac{\partial^a}{\partial t_i^a} F_{\alpha}(s_{\alpha\setminus i}, t_i)\Big|_{t_i=s_i(1-\rho)}$.

Proposition 6 (Thin then marginalize). Let $\psi_{(\alpha \setminus i) \cup j}(x_{\alpha \setminus i}, x_j) := \sum_{x_i} \psi_{\alpha}(x_{\alpha}) \cdot Binomial(x_j | x_i, \rho)$ be the factor resulting from introducing $x_j := \rho \circ x_i$ and then marginalizing x_i for $i \in \alpha, j \notin \alpha$. The joint PGF of $\psi_{(\alpha \setminus i) \cup j}$ is $F_{(\alpha \setminus i) \cup j}(s_{\alpha \setminus i}, s_j) = F_{\alpha}(s_{\alpha \setminus i}, \rho s_j + 1 - \rho)$.

Proposition 7 (Add then marginalize). Let $\psi_{\gamma}(x_{\alpha\setminus i},x_{\beta\setminus j},x_k):=\sum_{x_i,x_j}\psi_{\alpha}(x_{\alpha})\psi_{\beta}(x_{\beta})\mathbb{I}\{x_k=x_i+x_j\}$ be the factor resulting from the deterministic addition $x_i+x_j=x_k$ followed by marginalization of x_i and x_j , where $i\in\alpha,j\in\beta,k\notin\alpha\cup\beta,\gamma:=(\alpha\setminus i)\cup(\beta\setminus j)\cup\{k\}$. The joint PGF of ψ_{γ} is $F_{\gamma}(s_{\alpha\setminus i},s_{\beta\setminus j},s_k)=F_{\alpha}(s_{\alpha\setminus i},s_k)F_{\beta}(s_{\beta\setminus j},s_k)$.

3.2 The PGF-Forward Algorithm for Poisson HMMs

We now use the operations from the previous section to implement the forward algorithm for Poisson HMMs in the domain of PGFs. The forward algorithm is an instance of variable elimination, but in HMMs is more easily described using the following recurrence for the joint probability $p(n_k, y_{1:k})$:

$$\underbrace{p(n_k, y_{1:k})}_{\alpha_k(n_k)} = \sum_{n_{k-1}} \underbrace{p(n_{k-1}, y_{1:k-1})}_{\alpha_{k-1}(n_{k-1})} p(n_k|n_{k-1}) p(y_k|n_k)$$

We can compute the "forward messages" $\alpha_k(n_k) := p(n_k, y_{1:k})$ in a sequential forward pass, assuming it is possible to enumerate all possible values of n_k to store the messages and compute the recurrence. In our case, n_k can take on an infinite number of values, so this is not possible.

Algorithm 1 FORWARD

```
1: \psi_1(z_1) := \mathbb{I}\{z_1 = 0\}

2: for k = 1 to K do

3: \gamma_k(n_k) := \sum_{z_k, m_k} \psi_k(z_k) p(m_k) \mathbb{I}\{n_k = z_k + m_k\}

4: \alpha_k(n_k) := \gamma_k(n_k) p(y_k \mid n_k)

5: if k < K then

6: \psi_{k+1}(z_{k+1}) := \sum_{n_k} \alpha_k(n_k) p(z_{k+1} \mid n_k)

7: end if

8: end for
```

Algorithm 2 PGF-FORWARD

```
1: \Psi_1(s) := 1

2: for k = 1 to K do

3: \Gamma_k(s) := \Psi_k(s) \cdot \exp\{\lambda_k(s-1)\}

4: A_k(s) := \frac{1}{y_k!}(s\rho_k)^{y_k}\Gamma_k^{(y_k)}\left(s(1-\rho_k)\right)

5: if k < K then

6: \Psi_{k+1}(s) := A_k\left(\delta_k s + 1 - \delta_k\right)

7: end if

8: end for
```

We proceed instead using generating functions. To apply the operations from the previous section, it is useful to instantiate explicit random variables m_k and z_k for the number of new arrivals in step k and survivors from step k-1, respectively, to get the model (see Figure 3):

$$m_k \sim \text{Poisson}(\lambda_k),$$
 $z_k = \delta_{k-1} \circ n_{k-1},$ $n_k = m_k + z_k,$ $y_k = \rho_k \circ n_k.$

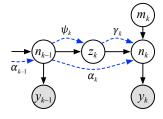


Figure 3: Expanded model.

We can now expand the recurrence for $\alpha_k(n_k)$ as:

$$\alpha_{k}(n_{k}) = p(y_{k}|n_{k}) \underbrace{\sum_{m_{k}=0}^{\infty} \sum_{z_{k}=0}^{\infty} p(m_{k}) p(n_{k}|z_{k}, m_{k})}_{\gamma_{k}(n_{k})} \underbrace{\sum_{n_{k-1}=0}^{\infty} \alpha_{k-1}(n_{k-1}) p(z_{k}|n_{k-1})}_{\gamma_{k}(n_{k})}$$
(1)

We have introduced the intermediate factors $\psi_k(z_k)$ and $\gamma_k(n_k)$ to clarify the implementation.

FORWARD (Algorithm 1) is a dynamic programming algorithm based on this recurrence to compute the α_k messages for all k. However, it cannot be implemented due to the infinite sums. PGF-FORWARD (Algorithm 2) instead performs the same operations in the domain of generating functions— Ψ_k , Γ_k , and A_k are the PGFs of ψ_k , γ_k , and α_k , respectively. Each line in PGF-FORWARD implements the operation in the corresponding line of FORWARD using the operations given in Section 3.1. In Line 1, $\Psi_1(s) = \sum_{z_1} \psi_1(z_1) s^{z_1} = 1$ is the PGF of ψ_1 . Line 3 uses "Add then marginalize" (Proposition 7) combined with the fact that the Poisson PGF for m_k is $\exp\{\lambda_k(s-1)\}$. Line 4 uses "Thin then observe" (Proposition 5), and Line 6 uses "Thin then marginalize" (Proposition 6).

Implementation and Complexity. The PGF-FORWARD algorithm as stated is symbolic. It remains to see how it can be implemented efficiently. For this, we need to respresent and manipulate the PGFs in the algorithm efficiently. We do so based on the following result:

Theorem 1. All PGFs in the PGF-FORWARD algorithm have the form $f(s) \exp\{as + b\}$ where f is a polynomial with degree at most $Y = \sum_k y_k$.

Proof. We verify the invariant inductively. It is clearly satisfied in Line 1 of PGF-FORWARD (f(s) = 1, a = b = 0). We check that it is preserved for each operation within the loop. In Line 3, suppose $\Psi_k(s) = f(s) \exp\{as + b\}$. Then $\Gamma_k(s) = f(s) \exp\{(a + \lambda_k)s + (b - \lambda_k)\}$ has the desired form.

In Line 4, assume that $\Gamma_k(s) = f(s) \exp\{as + b\}$. Then one can verify by taking the y_k th derivative of $\Gamma_k(s)$ that $A_k(s)$ is given by:

$$A_k(s) = (a\rho_k)^{y_k} \cdot \left(s^{y_k} \sum_{\ell=0}^{y_k} \frac{f^{(\ell)}(s(1-\rho_k))}{a^{\ell}\ell!(y_k-\ell)!}\right) \cdot \exp\{a(1-\rho_k)s + b\}$$

The scalar $(a\rho)^{y_k}$ can be combined with the polynomial coefficients or the scalar $\exp(b)$ in the exponential. The second term is a polynomial of degree $y_k + \deg(f)$. The third term has the form $\exp\{a's + b'\}$. Therefore, in Line 4, $A_k(s)$ has the desired form, and the degree of the polynomial part of the representation increases by y_k .

In Line 6, suppose $A_k(s) = f(s) \exp\{as + b\}$. Then $\Psi_{k+1}(s) = g(s) \exp\{a\delta_k s + (b + a(1 - \delta_k))\}$, where g(s) is the composition of f with the affine function $\delta_k s + 1 - \delta_k$, so g is a polynomial of the same degree as f. Therefore, $\Psi_{k+1}(s)$ has the desired form.

We have shown that each PGF retains the desired form, and the degree of the polynomial is initially zero and increases by y_k each time through the loop, so it is always bounded by $Y = \sum_k y_k$.

The important consequence of Theorem 1 is that we can represent and manipulate PGFs in PGF-FORWARD by storing at most Y coefficients for the polynomial f plus the scalars a and b. An efficient implementation based on this principle and the proof of the previous theorem is given in the supplementary material.

Theorem 2. The running time of PGF-FORWARD for Poisson HMMs is $\mathcal{O}(KY^2)$.

3.3 Computing Marginals by Tail Elimination

PGF-FORWARD allows us to efficiently compute the likelihood in a Poisson HMM. We would also like to compute posterior marginals, the standard approach for which is the forward-backward algorithm [20]. A natural question is whether there is an efficient PGF implementation of the backward algorithm for Poisson HMMs. While we were able to derive this algorithm symbolically, the functional form of the PGFs is more complex and we do not know of a polynomial-time implementation. Instead, we adopt a variable elimination approach that is less efficient in terms of the number of operations performed on factors $(\mathcal{O}(K^2))$ instead of $\mathcal{O}(K)$ to compute all posterior marginals) but with the significant advantage

Algorithm 3 PGF-TAIL-ELIMINATE

```
Output: PGF of unnormalized marginal p(n_i, y_{1:K})

1: \Phi_{i,i+1}(s,t) := A_i(s(\delta_i t + 1 - \delta_i))

2: for j = i + 1 to K do

3: H_{ij}(s,t) := \Phi_{ij}(s,t) \exp\{\lambda_k(t-1)\}

4: \Theta_{ij}(s,t) := \frac{1}{y_j!}(t\rho_j)^{y_j} \frac{\partial^{y_j} H_{ij}(s,u)}{\partial u^{y_j}}\Big|_{u=t(1-\rho_j)}

5: if j < K then

6: \Phi_{i,j+1}(s,t) := \Theta_{ij}(s,\delta_j t + 1 - \delta_j)

7: end if

8: end for

9: return \Theta_{iK}(s,1)
```

that those operations are efficient. The key principle is to always eliminate predecessors before successors in the Poisson HMM. This allows us to apply operations similar to those in PGF-FORWARD.

Define $\theta_{ij}(n_i, n_j) := p(n_i, n_j, y_{1:j})$ for j > i. We can write a recurrence for θ_{ij} similar to Equation (1). For j > i + 1:

$$\begin{aligned} & \text{r } j > i+1: \\ & \theta_{ij}(n_i,n_j) = p(y_j|n_j) \sum_{m_j,z_j} p(m_j) p(n_j|z_j,m_j) \underbrace{\sum_{n_{j-1}} \theta_{i,j-1}(n_i,n_{j-1}) p(z_j|n_{j-1})}_{\eta_{ij}(n_i,n_j)}. \end{aligned}$$
 ve again introduced intermediate factors, with probabilistic meanings $\phi_{ij}(n_i,n_j)$

We have again introduced intermediate factors, with probabilistic meanings $\phi_{ij}(n_i, z_j) = p(n_i, z_j, y_{1:j-1})$ and $\eta_{ij}(n_i, n_j) = p(n_i, n_j, y_{1:j-1})$.

PGF-TAIL-ELIMINATE (Algorithm 3) is a PGF-domain dynamic programming algorithm based on this recurrence to compute the PGFs of the θ_{ij} factors for all $j \in \{i+1,\ldots,K\}$. The non-PGF version of the algorithm appears in the supplementary material for comparison. We use Θ_{ij} , Φ_{ij} , and H_{ij} to represent the joint PGFs of θ_{ij} , ϕ_{ij} , and η_{ij} , respectively. The algorithm can also be interpreted as variable elimination using the order $z_{i+1}, n_{i+1}, \ldots, z_K, n_K$, after having already eliminated variables $n_{1:i-1}$ and $z_{1:i-1}$ in the forward algorithm, and therefore starting with the PGF of $\alpha_i(n_i)$. PGF-TAIL-ELIMINATE concludes by marginalizing n_K from Θ_{iK} to obtain the PGF of the unnormalized posterior marginal $p(n_i, y_{1:K})$. Each line of PGF-TAIL-ELIMINATE uses the same operations given in Section 3.1. Line 1 uses "Binomial thinning" (Proposition 3), Line 3 uses "Add then marginalize" (Proposition 7), Line 4 uses "Thin then observe" (Proposition 5) and Line 6 uses "Thin then marginalize" (Proposition 6).

Implementation and Complexity. The considerations for implementating PGF-TAIL-ELIMINATE are similar to those of PGF-FORWARD, with the details being slightly more complex due to the larger factors. We state the main results here and include proofs and implementation details in the supplementary material.

Theorem 3. All PGFs in the PGF-TAIL-ELIMINATE algorithm have the form $f(s,t) \exp\{ast + bs + ct + d\}$ where f is a bivariate polynomial with maximum exponent most $Y = \sum_k y_k$.

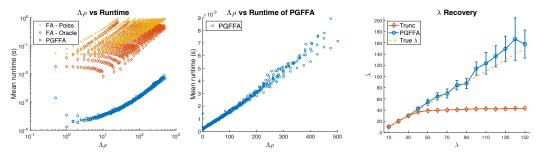


Figure 4: Runtime of PGF-FORWARD and truncated algorithm vs. $\Lambda \rho$. Left: log-log scale. Right: PGF-FORWARD only, linear scale.

Figure 5: Parameter estimation w/ PGF-FORWARD

Theorem 4. PGF-TAIL-ELIMINATE can be implemented to run in time $\mathcal{O}(Y^3(\log Y + K))$, and the PGFs for all marginals can be computed in time $\mathcal{O}(KY^3(\log Y + K))$.

3.4 Extracting Posterior Marginals and Moments

After computing the PGF of the posterior marginals, we wish to compute the actual probabilities and other quantities, such as the moments, of the posterior distribution. This can be done efficiently:

Theorem 5. The PGF of the unnormalized posterior marginal $p(n_i, y_{1:K})$ has the form $F(s) = f(s) \exp\{as + b\}$ where $f(s) = \sum_{j=0}^m c_j s^j$ is a polynomial of degree $m \le Y$. Given the parameters of the PGF, the posterior mean, the posterior variance, and an arbitrary entry of the posterior probability mass function can each be computed in $\mathcal{O}(m) = \mathcal{O}(Y)$ time as follows, where $Z = f(1) \exp\{a + b\}$:

(i)
$$\mu := \mathbb{E}[n_i \mid y_{1:k}] = e^{a+b-\log Z} \sum_{j=0}^m (a+m)c_j$$

(ii)
$$\sigma^2 := \operatorname{Var}(n_i \mid y_{1:k}) = \mu - \mu^2 + e^{a+b-\log Z} \sum_{j=0}^m ((a+m)^2 - m)c_j$$

(iii)
$$\Pr(n_i = \ell \mid y_{1:k}) = e^{b - \log Z} \sum_{j=0}^{\min\{m,\ell\}} c_j \frac{a^{\ell-i}}{(\ell-i)!}$$

4 Experiments

We conducted experiments to demonstrate that our method is faster than standard approximate approaches for computing the likelihood in Poisson HMMs, that it leads to better parameter estimates, and to demonstrate the computation of posterior marginals on an ecological data set.

Running time. We compared the runtimes of PGF-FORWARD and the truncated forward algorithm, a standard method for Poisson HMMs in the ecology domain [7]. The runtime of our algorithm depends on the magnitude of the observed counts. The runtime of the truncated forward is very sensitive to the setting of the trunctation parameter $N_{\rm max}$: smaller values are faster, but may underestimate the likelihood. Selecting $N_{\rm max}$ large enough to yield correct likelihoods but small enough to be fast is difficult [4, 6, 8]. We evaluated two strategies to select $N_{\rm max}$. The first is an oracle strategy, where we first searched for the smallest value of $N_{\rm max}$ for which the error in the likelihood is at most 0.001, and then compared vs. the runtime for that value (excluding the search time). The second strategy, adapted from [8], is to set $N_{\rm max}$ such that the maximum discarded tail probability of the Poisson prior over any n_k is less than 10^{-5} .

To explore these issues we generated data from models with arrival rates $\lambda = \Lambda \times [0.0257, 0.1163, 0.2104, 0.1504, 0.0428]$ and survival rates $\delta = [0.2636, 0.2636, 0.2636, 0.2636]$ based on a model for insect populations [29]. We varied the overall population size parameter $\Lambda \in \{10, 20, \dots, 100, 125, 150, \dots, 500\}$, and detection probability $\rho \in \{0.05, 0.10, \dots, 1.00\}$. For each parameter setting, we generated 25 data sets and recorded the runtime of both methods.

Figure 4 shows that PGF-FORWARD is 2–3 orders of magnitude faster than even the oracle truncated algorithm. The runtime is plotted against $\Lambda \rho \propto \mathbb{E}[Y]$, the primary parameter controlling the runtime of PGF-FORWARD. Empirically, the runtime depends linearly instead of quadratically, as predicted,

on the magnitude of observed counts—this is likely due to the implementation, which is dominated by loops that execute $\mathcal{O}(Y)$ times, with much faster vectorized $\mathcal{O}(Y)$ operations within the loops.

Parameter Estimation. We now examine the impact of exact vs. truncated likelihood computations on parameter estimation in the N-mixture model [22]. A well-known feature of this and related models is that it is usually easy to estimate the product of the population size parameter λ and detection probability ρ , which determines the mean of the observed counts, but, without enough data, it is difficult to estimate both parameters accurately, especially as $\rho \to 0$ (e.g., see [8]). It was previously shown that truncating the likelihood can artificially suppress instances where the true maximum-likelihood estimates are infinite [8], a phenomenon that we also observed. We designed a different, simple, experiment to reveal another failure case of the truncated likelihood, which is avoided by our exact methods. In this case, the modeler is given observed counts over 50 time steps (K=50) at 20 iid locations. She selects a heuristic fixed value of $N_{\rm max}$ approximately 5 times the average observed count based on her belief that the detection probability is not too small and this will capture most of the probability mass.

To evaluate the accuracy of parameter estimates obtained by numerically maximizing the truncated and exact likelihoods using this heuristic for $N_{\rm max}$ we generated true data from different values of λ and ρ with $\lambda \rho = \mathbb{E}[y]$ fixed to be equal to 10—the modeler does not know the true parameters, and in each cases chooses $N_{\rm max} = 5\mathbb{E}[y] = 50$. Figure 5 shows the results. As the true λ increases close to and beyond $N_{\rm max}$, the truncated method cuts off significant portions of the probability mass and severely underestimates λ . Estimation with the exact likelihood is noisier as λ increases and $\rho \to 0$, but not biased by truncation. While this result is not surprising, it reflects a realistic situation faced by the practitioner who must select this trunctation parameter.

Marginals. We demonstrate the computation of posterior marginals and parameter estimation on an end-to-end case study to model the abundance of Northern Dusky Salamanders at 15 sites in the mid-Atlantic US using data from [28]. The data consists of 14 counts at each site, conducted in June and July over 7 years. We first fit a Poisson HMM by numerically maximizing the likelihood as computed by PGF-FORWARD. The model has three parameters total, which are shared across sites and time: arrival rate, survival rate, and detection probability. Arrivals are modeled as a homogenous Poisson process, and survival is modeled by assuming indvidual lifetimes are exponentially distributed. The fitted parameters indicated an arrival rate of 0.32 individuals per month, a mean lifetime of 14.25 months, and detection probability of 0.58.

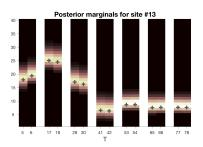


Figure 6: Posterior marginals for abundance of Northern Dusky Salamanders at 1 site. See text.

Figure 6 shows the posterior marginals as computed by PGF-TAIL-ELIMINATE with the fitted parameters, which are useful both for model diagnostics and for population status assessments. The crosses show the posterior mean, and color intensity indicates the actual PMF. Overall, computing maximum likelihood estimates required 189 likelihood evaluations and thus $189 \times 15 = 2835$ calls to PGF-FORWARD, which took 24s total. Extracting posterior marginals at each site required 14 executions of the full PGF-TAIL-ELIMINATE routine (at all 14 latent variables), and took 1.6s per site. Extracting the marginal probabilities and posterior mean took 0.0012s per latent variable.

5 Conclusion

We have presented techniques for exact inference in countably infinite latent variable models using probability generating functions. Although many aspects of the methodology are general, the current method is limited to HMMs with Poisson latent variables, for which we can represent and manipulate PGFs efficiently (cf. Theorems 1 and 3). Future work will focus on extending the methods to graphical models with more complex structures and to support a larger set of distributions, for example, including the negative binomial, geometric, and others. One path toward these goals is to find a broader parametric representation for PGFs that can be manipulated efficiently.

Acknowledgments. This material is based upon work supported by the National Science Foundation under Grant No. 1617533.

References

- [1] M. A. Al-Osh and A. A. Alzaid. First-order integer-valued autoregressive (INAR(1)) process. *Journal of Time Series Analysis*, 8(3):261–275, 1987.
- [2] D. Bickson and C. Guestrin. Inference with Multivariate Heavy-Tails in Linear Models. In Advances in Neural Information Processing Systems (NIPS), 2010.
- [3] G. Casella and R. Berger. Statistical Inference. Duxbury advanced series in statistics and decision sciences. Thomson Learning, 2002. ISBN 9780534243128.
- [4] R. Chandler. URL http://www.inside-r.org/packages/cran/unmarked/docs/pcountOpen.
- [5] R. B. Chandler, J. A. Royle, and D. I. King. Inference about density and temporary emigration in unmarked populations. *Ecology*, 92(7):1429–1435, 2011.
- [6] T. Couturier, M. Cheylan, A. Bertolero, G. Astruc, and A. Besnard. Estimating abundance and population trends when detection is low and highly variable: A comparison of three methods for the Hermann's tortoise. *Journal of Wildlife Management*, 77(3):454–462, 2013.
- [7] D. Dail and L. Madsen. Models for estimating abundance from repeated counts of an open metapopulation. *Biometrics*, 67(2):577–87, 2011.
- [8] E. B. Dennis, B. J. Morgan, and M. S. Ridout. Computational aspects of n-mixture models. *Biometrics*, 71 (1):237–246, 2015.
- [9] S. G. Eick, W. A. Massey, and W. Whitt. The physics of the $M_t/G/\infty$ queue. Operations Research, 41 (4):731–742, 1993.
- [10] W. Feller. An Introduction to Probability Theory and Its Applications. Wiley, 1968.
- [11] I. J. Fiske and R. B. Chandler. unmarked: An R package for fitting hierarchical models of wildlife occurrence and abundance. *Journal of Statistical Software*, 43:1–23, 2011.
- [12] K. Gross, E. J. Kalendra, B. R. Hudgens, and N. M. Haddad. Robustness and uncertainty in estimates of butterfly abundance from transect counts. *Population Ecology*, 49(3):191–200, 2007.
- [13] F. V. Jensen, S. L. Lauritzen, and K. G. Olesen. Bayesian updating in causal probabilistic networks by local computations. *Computational statistics quarterly*, 1990.
- [14] A. Jha, V. Gogate, A. Meliou, and D. Suciu. Lifted inference seen from the other side: The tractable features. In *Advances in Neural Information Processing Systems (NIPS)*, pages 973–981, 2010.
- [15] M. Kéry, R. M. Dorazio, L. Soldaat, A. Van Strien, A. Zuiderwijk, and J. A. Royle. Trend estimation in populations with imperfect detection. *Journal of Applied Ecology*, 46:1163–1172, 2009.
- [16] S. L. Lauritzen and D. J. Spiegelhalter. Local computations with probabilities on graphical structures and their application to expert systems. *Journal of the Royal Statistical Society. Series B (Methodological)*, pages 157–224, 1988.
- [17] Y. Mao and F. R. Kschischang. On factor graphs and the Fourier transform. *IEEE Transactions on Information Theory*, 51(5):1635–1649, 2005.
- [18] E. McKenzie. Ch. 16. discrete variate time series. In *Stochastic Processes: Modelling and Simulation*, volume 21 of *Handbook of Statistics*, pages 573 606. Elsevier, 2003.
- [19] J. Pearl. Fusion, propagation, and structuring in belief networks. *Artificial intelligence*, 29(3):241–288, 1986.
- [20] L. Rabiner. A tutorial on hidden Markov models and selected applications in speech recognition. *Proceedings of the IEEE*, 77(2):257–286, Feb 1989.
- [21] S. I. Resnick. Adventures in stochastic processes. Springer Science & Business Media, 2013.
- [22] J. A. Royle. N-Mixture Models for Estimating Population Size from Spatially Replicated Counts. *Biometrics*, 60(1):108–115, 2004.
- [23] P. P. Shenoy and G. Shafer. Axioms for probability and belief-function propagation. In *Uncertainty in Artificial Intelligence*, 1990.
- [24] C. H. Weiß. Thinning operations for modeling time series of counts—a survey. *AStA Advances in Statistical Analysis*, 92(3):319–341, 2008.
- [25] K. Winner, G. Bernstein, and D. Sheldon. Inference in a partially observed queueing model with applications in ecology. In *Proceedings of the 32nd International Conference on Machine Learning (ICML)*, volume 37, pages 2512–2520, 2015.
- [26] Y. Xue, S. Ermon, R. Lebras, C. P. Gomes, and B. Selman. Variable Elimination in Fourier Domain. In *Proceedings of the 33rd International Conference on Machine Learning (ICML)*, pages 1–10, 2016.
- [27] N. L. Zhang and D. Poole. A simple approach to bayesian network computations. In *Proc. of the Tenth Canadian Conference on Artificial Intelligence*, 1994.
- [28] E. F. Zipkin, J. T. Thorson, K. See, H. J. Lynch, E. H. C. Grant, Y. Kanno, R. B. Chandler, B. H. Letcher, and J. A. Royle. Modeling structured population dynamics using data from unmarked individuals. *Ecology*, 95(1):22–29, 2014.
- [29] C. Zonneveld. Estimating death rates from transect counts. Ecological Entomology, 16(1):115–121, 1991.

A Proofs — Operations on Generating Functions

Proof of Proposition 1. This is a standard fact about multivariate PGFs:

$$F_{\alpha}(s_{\alpha\backslash i}, 1) = \sum_{x_{\alpha}} \psi_{\alpha}(x_{\alpha}) s_{\alpha\backslash i}^{x_{\alpha\backslash i}} 1^{x_{i}} = \sum_{x_{\alpha\backslash i}} \left(\sum_{x_{i}} \psi_{\alpha}(x_{\alpha\backslash i}, x_{i}) \right) s_{\alpha\backslash i}^{x_{\alpha\backslash i}}$$

The fact $\sum_{x_{\alpha}} \psi_{\alpha}(x_{\alpha}) = F_{\alpha}(1, \dots, 1)$ follows by marginalizing each variable one at a time. \Box

Proof of Proposition 2.

$$\left. \frac{\partial^a}{\partial s_i^a} F_\alpha(s_\alpha) \right|_{s_i = 0} = \sum_{x_{\alpha \backslash i}} \sum_{x_i} \psi_\alpha(x_{\alpha \backslash i}, x_i) s_{\alpha \backslash i}^{x_{\alpha \backslash i}} \frac{\partial^a}{\partial s_i^a} s_i^{x_i} \right|_{s_i = 0} = a! \sum_{x_{\alpha \backslash i}} \psi_\alpha(x_{\alpha \backslash i}, a) s_{\alpha \backslash i}^{x_{\alpha \backslash i}}$$

The final equality holds because $\frac{\partial^a}{\partial s_i^a} s_i^{x_i} \Big|_{s_i=0} = a!$ if $x_i = a$ and zero otherwise.

Proof of Proposition 3. The PGF is

$$F_{\alpha \cup j}(s_{\alpha}, s_{j}) = \sum_{x_{\alpha}} \sum_{x_{j}} \psi_{\alpha}(x_{\alpha}) \operatorname{Binomial}(x_{j} \mid x_{i}, \rho) s_{\alpha}^{x_{\alpha}} s_{j}^{x_{j}}$$

$$= \sum_{x_{\alpha}} \psi_{\alpha}(x_{\alpha}) s_{\alpha}^{x_{\alpha}} \sum_{x_{j}} \operatorname{Binomial}(x_{j} \mid x_{i}, \rho) s_{j}^{x_{j}}$$

$$= \sum_{x_{\alpha}} \psi_{\alpha}(x_{\alpha}) s_{\alpha}^{x_{\alpha}} (\rho s_{j} + 1 - \rho)^{x_{i}}$$

$$= \sum_{x_{\alpha}} \psi_{\alpha}(x_{\alpha}) s_{\alpha \setminus i}^{x_{\alpha \setminus i}} (s_{i}(\rho s_{j} + 1 - \rho))^{x_{i}}$$

$$= F_{\alpha}(s_{\alpha \setminus i}, s_{i}(\rho s_{j} + 1 - \rho))$$

In the third line, we used the fact that the PGF of the Binomial distribution is $\sum_x \text{Binomial}(x|n,\rho)s^x = (\rho s + 1 - \rho)^n$.

Proof of Proposition 4.

$$\begin{split} F_{\gamma}(s_{\alpha},s_{\beta},s_{k}) &= \sum_{x_{\alpha},x_{\beta},x_{k}} \psi_{\alpha}(x_{\alpha})\psi_{\beta}(x_{\beta}) \mathbb{I}\{x_{k} = x_{i} + x_{j}\} s_{\alpha}^{x_{\alpha}} s_{\beta}^{x_{\beta}} s_{k}^{x_{k}} \\ &= \sum_{x_{\alpha},x_{\beta}} \psi_{\alpha}(x_{\alpha})\psi_{\beta}(x_{\beta}) s_{\alpha}^{x_{\alpha}} s_{\beta}^{x_{\beta}} s_{k}^{x_{i} + x_{j}} \\ &= \sum_{x_{\alpha},x_{\beta}} \psi_{\alpha}(x_{\alpha})\psi_{\beta}(x_{\beta}) \cdot s_{\alpha \backslash i}^{x_{\alpha \backslash i}} \cdot (s_{k}s_{i})^{x_{i}} \cdot s_{\beta \backslash j}^{x_{\beta \backslash j}} \cdot (s_{k}s_{j})^{x_{j}} \\ &= \left(\sum_{x_{\alpha}} \psi_{\alpha}(x_{\alpha}) \cdot s_{\alpha \backslash i}^{x_{\alpha \backslash i}} \cdot (s_{k}s_{i})^{x_{i}}\right) \cdot \left(\sum_{x_{\beta}} \psi_{\beta}(x_{\beta}) \cdot s_{\beta \backslash j}^{x_{\beta \backslash j}} \cdot (s_{k}s_{j})^{x_{j}}\right) \\ &= F_{\alpha}(s_{\alpha \backslash i}, s_{k}s_{i}) \cdot F_{\beta}(s_{\beta \backslash j}, s_{k}s_{j}) \end{split}$$

Proof of Proposition 5. We can combine Propositions 3 and 2 to first expand the factor with a thinned variable $x_j = \rho \circ x_i$ and then observe $x_j = a$. We get

$$\begin{split} F_{\alpha}'(s_{\alpha}) &= \frac{1}{a!} \frac{\partial^{a}}{\partial s_{j}^{a}} F_{\alpha}(s_{\alpha \setminus i}, s_{i}(\rho s_{j} + 1 - \rho)) \Big|_{s_{j} = 0} \\ &= \frac{1}{a!} \left(\frac{\partial^{a}}{\partial t_{i}^{a}} F_{\alpha}(s_{\alpha \setminus i}, t_{i})(s_{i}\rho)^{a} \Big|_{t_{i} = s_{i}(\rho s_{j} + 1 - \rho)} \right) \Big|_{s_{j} = 0} \\ &= \frac{1}{a!} (s_{i}\rho)^{a} \frac{\partial^{a}}{\partial t_{i}^{a}} F_{\alpha}(s_{\alpha \setminus i}, t_{i}) \Big|_{t_{i} = s_{i}(1 - \rho)}. \end{split}$$

Algorithm 4 PGF-FORWARD implementation

```
Input: Vectors \lambda, \delta, \rho, y
                                                                           15: function EVIDENCE(a, f, y, \rho)
                                                                                     a' \leftarrow a(1-\rho)
Output: Likelihood p(y_{1:K})
                                                                           16:
                                                                                     g \leftarrow 0, df \leftarrow f
                                                                          17:
 1: a \leftarrow 0, b \leftarrow 0, f(s) \leftarrow 1
                                                                          18:
                                                                                     for \ell = 0 to y do
2: for k = 1 to K do
                                                                                          g \leftarrow g + df/(a^{\ell}\ell!(y-\ell)!)
                                                                          19:
          [a,b] \leftarrow ARRIVALS(a,b,\lambda_k)
                                                                           20:
                                                                                          df \leftarrow \text{DERIV}(df)
          [a, f] \leftarrow \text{EVIDENCE}(a, f, y_k, \rho_k)
 4:
                                                                          21:
 5:
          if k < K then
                                                                          22:
                                                                                     g \leftarrow \text{COMPOSE}(g, s(1 - \rho))
 6:
               [a, b, f] \leftarrow \text{SURVIVORS}(a, b, f, \delta_k)
                                                                          23:
                                                                                     g \leftarrow (a\rho)^y s^y g
                                                                                     return a', g
 7:
          end if
                                                                           24:
 8: end for
                                                                          25: end function
9: return f(1) \exp\{a + b\}
                                                                          26: function SURVIVORS(a, b, f, \delta)
10: function ARRIVALS(a, b, \lambda)
                                                                          27:
                                                                                     a' \leftarrow a\delta
                                                                                     b' \leftarrow b + a(1 - \delta)
          a' \leftarrow a + \lambda
                                                                          28:
          b' \leftarrow b - \lambda
                                                                          29:
                                                                                     f' \leftarrow \text{COMPOSE}(f, \delta s + 1 - \delta)
12:
                                                                                     return a', b', f'
13:
          return a', b'
                                                                          30:
14: end function
                                                                          31: end function
```

Proof of Proposition 6. This is an immediate consequence of Proposition 3 and Proposition 1 by setting $s_i = 1$ in Proposition 3.

Proof of Proposition 7. This is an immediate consequence of Proposition 4 and Proposition 1 by setting $s_i = 1$ and $s_j = 1$ in Proposition 4.

B Implementation of PGF-FORWARD

The detailed algorithm, based on the proof of Theorem 1, is listed in Algorithm 4.

Here is the proof of the runtime result (Theorem 2):

Proof of Theorem 2. We assume a polynomial f is represented as a vector of coefficients $\{f_i\}$ of length $\deg(f)+1$. ARRIVALS takes constant time. The running time of EVIDENCE is $\mathcal{O}(y\deg(f))=\mathcal{O}(Y^2)$: Lines 19 and 20 are executed y times and take time proportional to $\deg(g)$ and $\deg(df)$, respectively, each of which is no more than $\deg(f)$. The operations outside the loop are bounded by $\mathcal{O}(y+\deg(f))$. (Note that the COMPOSE operation in Line 22 is linear in $\deg(g)$ —simply multiply the ith coefficient of g by $(1-\rho)^i$ for all i.) The SURVIVORS function takes $\mathcal{O}(Y^2)$ time. The COMPOSE operation in Line 29 is more costly than the one on Line 22: we must expand $\sum_i g_i(\delta s+1-\delta)^i$ to compute the coefficients of s^i for all i—this can be done in $O(\deg(g)^2)$ time by a number of methods, e.g., applying the Binomial Theorem to expand each term. The ARRIVALS, EVIDENCE, and SURVIVORS functions are each called K or K-1 times. Therefore, the overall running time is $\mathcal{O}(KY^2)$.

C Implementation of PGF-TAIL-ELIMINATE

We provide a side-by-side comparison of PGF-TAIL-ELIMINATE with a non-PGF implementation of the equivalent algorithm, TAIL-ELIMINATE, in Figure 7. The detailed PGF-TAIL-ELIMINATE algorithm is listed in Algorithm 7.

Proof of Theorem 3. We again proceed inductively. From the proof of Theorem 1, we initially have that $A_i(s) = f(s) \exp\{as + b\}$ where $\deg(f) = \sum_{k=1}^{i} y_k$. Then, in Line 1, we have

$$\Psi_{i,i+1}(s,t) = f(s(\delta_i t + 1 - \delta_i)) \exp\{a\delta_i st + a(1 - \delta_i)s + b\}$$

The first term is a bivariate polynomial $f'(s,t) := \sum_{i=0}^{\deg(f)} f_i s^i (\delta_i t + 1 - \delta_i)^i$ with max-degree equal to $\deg(f)$, and the second term has the desired exponential form.

Algorithm 5 TAIL-ELIMINATE

```
Output: Unnormalized marginal p(n_i, y_{1:K})

1: \phi_{i,i+1}(n_i, z_{i+1}) := \alpha_i(n_i)p(z_{i+1}|n_i)

2: for j = i + 1 to K do

3: \eta_{ij}(n_i, n_j) := \sum_{\substack{m_j, z_j \\ m_j \neq i}} \phi(n_i, z_j)p(m_j)p(n_j|z_j, m_j)

4: \theta_{ij}(n_i, n_j) := \eta_{ij}(n_i, n_j)p(y_j|n_j)

5: if j < K then

6: \phi_{i,j+1}(n_i, z_{j+1}) := \theta_{ij}(n_i, n_j)p(z_j|n_{j-1})

7: end if

8: end for

9: return p(n_i, y_{1:K}) = \sum_{n_K} \theta_{iK}(n_i, n_K)
```

Algorithm 6 PGF-TAIL-ELIMINATE

```
Output: PGF of unnormalized marginal p(n_i, y_{1:K})

1: \Phi_{i,i+1}(s,t) := A_i(s(\delta_i t + 1 - \delta_i))

2: for j = i + 1 to K do

3: H_{ij}(s,t) := \Phi_{ij}(s,t) \exp\{\lambda_k(t-1)\}

4: \Theta_{ij}(s,t) := \frac{1}{y_{j!}}(t\rho_j)^{y_j} \frac{\partial^{y_j} H_{ij}(s,u)}{\partial u^{y_j}}\Big|_{u=t(1-\rho_j)}

5: if j < K then

6: \Phi_{i,j+1}(s,t) := \Theta_{ij}(s,\delta_j t + 1 - \delta_j)

7: end if

8: end for

9: return \Theta_{iK}(s,1)
```

Figure 7: Comparison of the PGF-TAIL-ELIMINATE algorithm with its equivalent using non-PGF factors, TAIL-ELIMINATE.

In Line 3, suppose $\Phi_{ij}(s,t) = f(s,t) \exp\{ast + bs + ct + d\}$. Then $H_{ij}(s,t) = f(s,t) \exp\{ast + cs + (c + \lambda_k)t + (d - \lambda_k)\}$, which has the desired form.

In Line 4, the suppose $H_{ij}(s,u) = f(s,u) \exp\{ast + bs + cu + d\}$. One can verify by calculating the yth partial derivative of H_{ij} with respect to u that:

$$\Theta_{ij}(s,t) = \rho_j^{y_j} \cdot \left(t^{y_j} \sum_{\ell=0}^{y_j} \frac{(as+c)^{y_j-\ell}}{\ell!(y_j-\ell)!} \cdot \frac{\partial^{\ell}}{\partial u^{\ell}} f(s,u) \big|_{u=t(1-\rho_j)} \right) \cdot \exp\left\{ a(1-\rho_j)st + bs + c(1-\rho)t + d \right\}$$

The term in parentheses is again a bivariate polynomial—the largest exponent of s and t have both increased by y_j , so the max-degree increases by y_j . The exponential term is in the desired form and can absorb the scalar ρ^{y_j} . Therefore, in Line 4, $\Theta_{ij}(s,t)$ has the desired form, and the degree of the polynomial part of the representation increases by y_j .

In Line 6, suppose $\Theta_{ij}(s,t) = f(s,t) \exp\{ast + bs + ct + d\}$. Then $\Phi_{i,j+1}(s,t) = g(s,t) \exp\{a\delta_k st + \big(b + a(1-\delta_k)\big)s + c\delta_k t + \big(d + c(1-\delta_k)\big)\}$, where g(s,t) = f(s,h(t)) is the composition of f with the affine function $h(t) = \delta_k t + 1 - \delta_k$, so g is a bivariate polynomial of the same degree as f. Therefore, $\Phi_{i,j+1}(s,t)$ has the desired form.

We have shown that each PGF retains the desired form. Furthermore, the max-degree of the polynomial is initially equal to $\sum_{k=1}^{i} y_k$ and increases by y_j for all j=i+1 to K, so it is always bounded by $Y=\sum_{k=1}^{K} y_k$.

Proof of Theorem 4 (PGF-TAIL-ELIMINATE running time). We assume for simplicity that all polynomials have max-degree equal to the upper bound Y. A bivariate polynomial is represented as a matrix of Y^2 coefficients for the monomials $s^i t^j$.

The running time of INIT-SURVIVORS function is dominated by Line 16, which takes $\mathcal{O}(Y^2)$ time. For each term in the sum, the coefficients of the polynomial $(\delta t+1-\delta)^i$ can be computed in $\mathcal{O}(i)=\mathcal{O}(Y)$ time (e.g., by the Binomial Theorem) and then multiplied by f_i to determine the coefficients of s^it^j for all j. This repeats $\mathcal{O}(Y)$ times, once for each term in the sum.

The running time of ARRIVALS is $\mathcal{O}(1)$.

The running time of SURVIVORS is $\mathcal{O}(Y^3)$. The COMPOSE operation in Line 41 can be structured as

$$\sum_{i,j} f_{ij} s^i (\delta t + 1 - \delta)^j = \sum_i s^i \sum_j f_{ij} (\delta t + 1 - \delta)^j$$

For each value of i, we compose the univariate polynomial $\sum_j f_{ij} t^j$ with the affine function $\delta t + 1 - \delta$. This can be done in $O(Y^2)$ time, as in the proof of Theorem 2, for a total running time of $O(Y^3)$. \square

Algorithm 7 PGF-TAIL-ELIMINATE implementation

Input: Vectors λ , δ , ρ , y, index i, parameters f, a, b of initial PGF $A_i(s) = f(s) \exp\{as + b\}$ (from PGF-FORWARD)

Output: Final PGF for unnormalized marginal $p(n_i, y_{1:K})$ in form $f(s) \exp\{as + b\}$

```
24: function EVIDENCE(a, c, f, y, \rho)
 1: // Initialize: f(s,t) \exp\{ast + bs + ct + d\}
 2: [a, b, c, d, f] \leftarrow \text{INIT-SURVIVORS}(a, b, f, \delta_i)
                                                                                          25:
                                                                                                     a' \leftarrow a(1-\rho)
                                                                                                     c' \leftarrow c(1-\rho)
                                                                                          26:
 3: for j = i + 1 to K do
                                                                                                     g \leftarrow 0, df \leftarrow f
           [c,d] \leftarrow ARRIVALS(c,d,\lambda_k)
                                                                                          27:
 5:
           [a, c, f] \leftarrow \text{EVIDENCE}(a, c, f, y_k, \rho_k)
                                                                                                     for \ell = 0 to y do
                                                                                                          g \leftarrow g + \frac{\text{MULT}(df, (as + c)^{y - \ell})}{\ell! (y - \ell)!} df \leftarrow \text{partial}(df, t)
           if k < K then
                                                                                          29:
 7:
                [a, b, c, d, f] \leftarrow \text{SURVIVORS}(a, b, c, d, f, \delta_k)
 8:
                                                                                          30:
 9: end for
                                                                                          31:
10: return f(s, 1) \exp\{(a+b)s + (c+d)\}
                                                                                          32:
                                                                                                     g \leftarrow \text{COMPOSE}(g, t(1 - \rho))
                                                                                                     g \leftarrow \rho^y s^y g
                                                                                          33:
11: function INIT-SURVIVORS(a, b, f, \delta)
                                                                                          34:
                                                                                                     return a', g
           a' \leftarrow a\delta
                                                                                          35: end function
13:
           b' \leftarrow b(1-\delta)
           c' \leftarrow 0
14:
                                                                                          36: function SURVIVORS(a, b, f, \delta)
           d' \leftarrow b
15:
                                                                                          37:
                                                                                                     a' \leftarrow a\delta
           \begin{array}{l} f'(s,t) \leftarrow \sum_{i} f_{i} s^{i} (\delta t + 1 - \delta)^{i} \\ \textbf{return} \ a', b', c', d', f' \end{array}
16:
                                                                                                     b' \leftarrow b + a(1 - \delta)
                                                                                          38:
17:
                                                                                          39:
                                                                                                     c' \leftarrow c\delta
18: end function
                                                                                                     d' \leftarrow d + c(1 - \delta)
                                                                                          40:
                                                                                                      f' \leftarrow \text{COMPOSE}(f, \delta t + 1 - \delta)
                                                                                          41:
19: function ARRIVALS(c, d, \lambda)
                                                                                                     return a', b', f'
                                                                                         42:
20:
           c' \leftarrow c + \lambda
                                                                                          43: end function
21:
           d' \leftarrow d - \lambda
           return c', d'
22:
23: end function
```

The total running time of PGF-TAIL-ELIMINATE excluding the EVIDENCE function is therefore $O(KY^3)$.

The running time of one call to EVIDENCE is $\mathcal{O}(yY^2\log Y)$. It is dominated by Line 29. The multiplication in this line can be structured as

$$\left(\sum_{i,j} (df)_{ij} s^i t^j\right) (as+c)^{y-\ell} = \sum_j t^j \left(\sum_i (df)_{ij} s^i\right) (as+c)^{y-\ell}$$

For each value of j, we multiply two univariate polynomials in s whose total degree is at most Y. This can be done in time $\mathcal{O}(Y\log Y)$ using a fast Fourier transform. We repeat this at most $Y\cdot y$ times—once for each possible value of j and ℓ . The total running time of a single call to EVIDENCE is therefore $\mathcal{O}(yY^2\log Y)$. The total running time of all calls to the evidence function is $\mathcal{O}(\sum_{j=i+1}^K y_k Y^2\log Y) = \mathcal{O}(Y^3\log Y)$.

The overall running time is therefore $\mathcal{O}(Y^3(K + \log Y))$.

D Proof of Theorem 5 — Extracting Marginal Probabilities and Moments

Proof of Theorem 5. We assume for the proof that the PGF is already normalized, which can be done by setting $b \leftarrow b - \log Z$. For (i) and (ii), we use the following standard facts about PGFs:

 $\mu = F^{(1)}(1)$ and $\sigma^2 = F^{(2)}(1) - \mu^2 + \mu$ [3]. Then we have:

$$\mu = F^{(1)}(1) = \frac{d}{ds} f(s) e^{as+b} \Big|_{s=1}$$

$$= f'(1) e^{a+b} + a f(1) e^{a+b}$$

$$= e^{a+b} \sum_{i=0}^{m} (mf_i + af_i)$$

$$= e^{a+b} \sum_{i=0}^{m} (a+m) f_i$$

And

$$F^{(2)}(1) = \frac{d^2}{ds^2} f(s) e^{as+b} \Big|_{s=1}$$

$$= f^{(2)}(1) e^{a+b} + 2f^{(1)}(1) a e^{a+b} + a^2 f(1)$$

$$= e^{a+b} \left(f^{(2)}(1) + 2af^{(1)}(1) + a^2 f(1) \right)$$

$$= e^{a+b} \sum_{i=0}^{m} \left(m(m-1) f_i + 2am f_i + a^2 f_i \right)$$

$$= e^{a+b} \sum_{i=0}^{m} ((a+m)^2 - m) f_i$$

For part (iii), we use the following standard fact about the Taylor expansion of the exponential:

$$e^{as} = \sum_{j=0}^{\infty} \frac{a^j}{j!} s^j$$

Then we have:

$$F(s) = \left(\sum_{i=0}^{m} f_i s^i\right) e^{as+b}$$

$$= e^b \left(\sum_{i=0}^{m} f_i s^i\right) \left(\sum_{j=0}^{\infty} \frac{a^j}{j!} s^j\right)$$

$$= e^b \sum_{i=0}^{m} \sum_{j=0}^{\infty} f_i \frac{a^j}{j!} s^{i+j}$$

$$= e^b \sum_{\ell=0}^{\infty} s^\ell \sum_{i=0}^{\min\{m,\ell\}} f_i \frac{a^{\ell-i}}{(\ell-i)!}$$

The final expression reveals the unique explicit representation of the PGF as a formal power series in s. The coefficient of s^{ℓ} , which is equal to the value of the PMF at ℓ , is $e^b \sum_{i=0}^{\min\{m,\ell\}} f_i \frac{a^{\ell-i}}{(\ell-i)!}$.